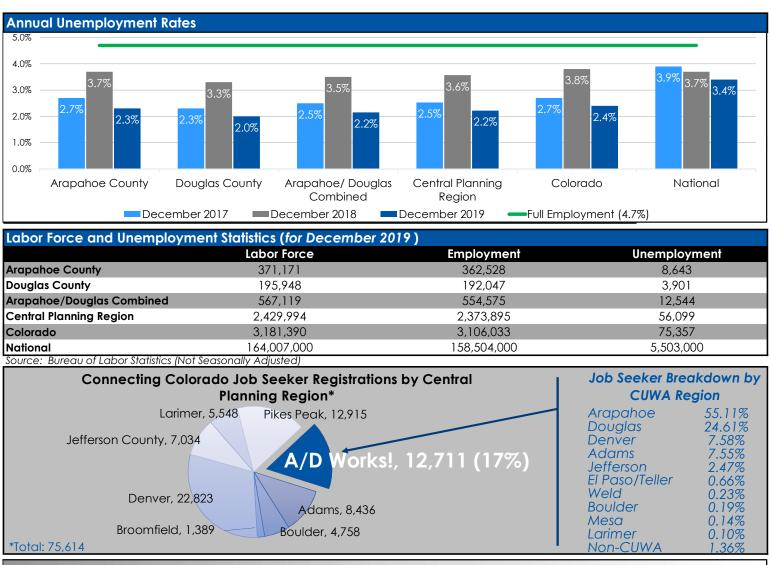
Arapahoe/Douglas WORKFORCE BOARD C O L O R A D O

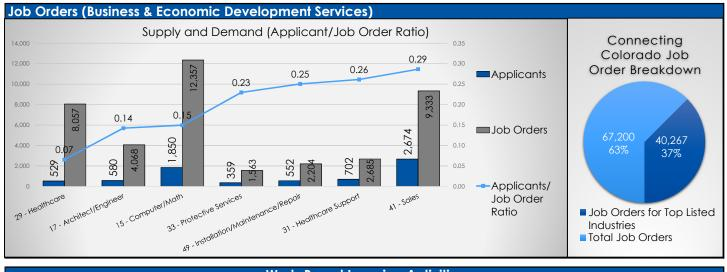
ARAPAHOE/DOUGLAS WORKS! WORKFORCE CENTER DASHBOARD

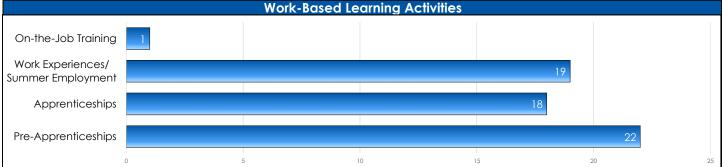






*Inclusive of all locations (Altura, Centennial, CentrePoint, and Littleton).





Performance Measures			
Measure	Local Area Performance	Local Area Standard	Analysis
Adult: Employment Rate 2nd Quarter After Exit	76.35%	82.70%	92.32%
Adult: Median Earning 2nd Quarter After Exit	\$7,631.00	\$7,200.00	105.99%
Dislocated Worker: Employment Rate 2nd Quarter After Exit	80.21%	80.30%	99.89%
Dislocated Worker: Median Earning 2nd Quarter After Exit	\$10,465.00	\$8,913.00	117.41%
Youth & Young Adult: Employment Rate 2nd Quarter After Exit	65.06%	70.70%	92.02%
Youth & Young Adult: Median Earning 2nd Quarter After Exit	\$4,368.00	\$0.00	N/A
Wagner-Peyser: Employment Rate 2nd Quarter After Exit	65.39%	61.10%	107.02%
Wagner-Peyser: Median Earning 2nd Quarter After Exit	\$6,791.00	\$5,192.00	130.80%
Temporary Assistance for Needy Families (TANF): Caseload*	1,127	804	140.17%
TANF: Entered Employment (Cumulative Goal of 40%)*	32.36%	33.49%	96.63%
Employment First (Arapahoe County): Caseload*	1,758	1,440	113.34%
Employment First (Arapahoe County): Placements*	800	600	110.71%
Employment First (Douglas County): Caseload*	369	300	123.00%
Employment First (Douglas County): Placements*	71	75	94.67%
Parents to Work: Caseload	187	168	111.64%
Parents to Work: Placements	65	84	77.61%
*For January 2019			

Average Wages by Earnings Quintile

