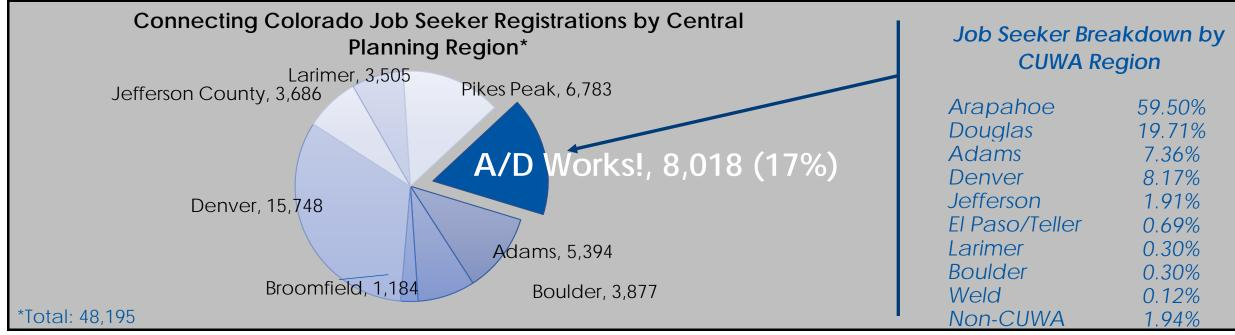
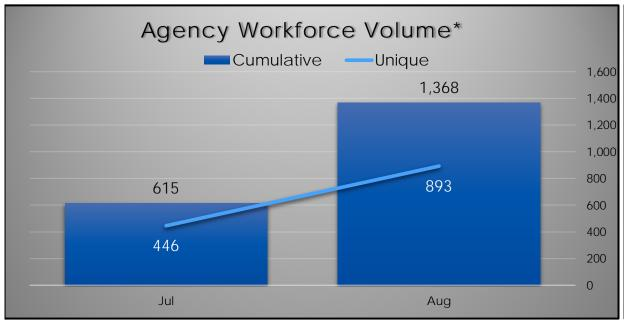


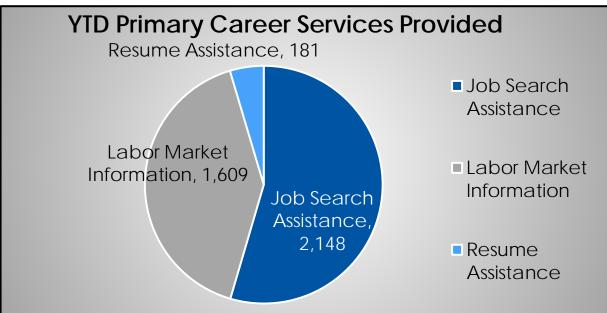
Labor Force and Unemployment Statistics (for July 2021)				
	Labor Force	Employment	Unemployment	
Arapahoe County	375,395	351,582	23,813	
Douglas County	199,850	190,688	9,162	
Arapahoe/Douglas Combined	575,245	542,270	32,975	
Central Planning Region	2,448,132	2,304,224	143,908	
Colorado	3,190,695	3,003,917	186,778	
National	162,817,000	153,596,000	9,221,000	

Source: Bureau of Labor Statistics (Not Seasonally Adjusted)

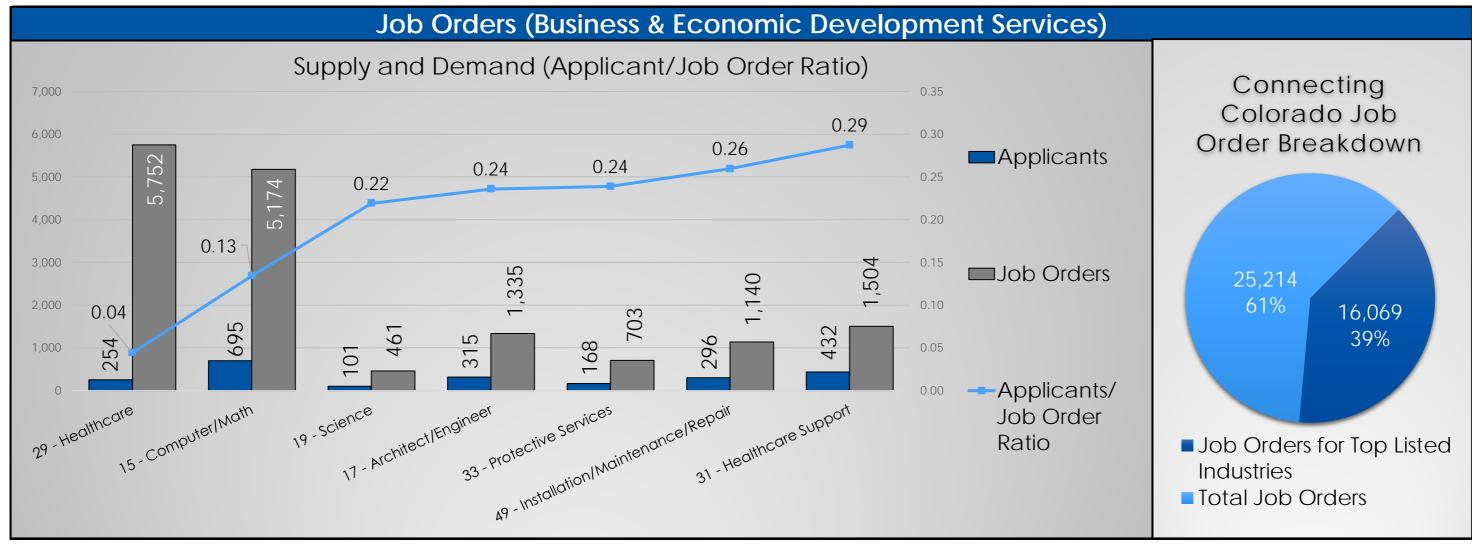


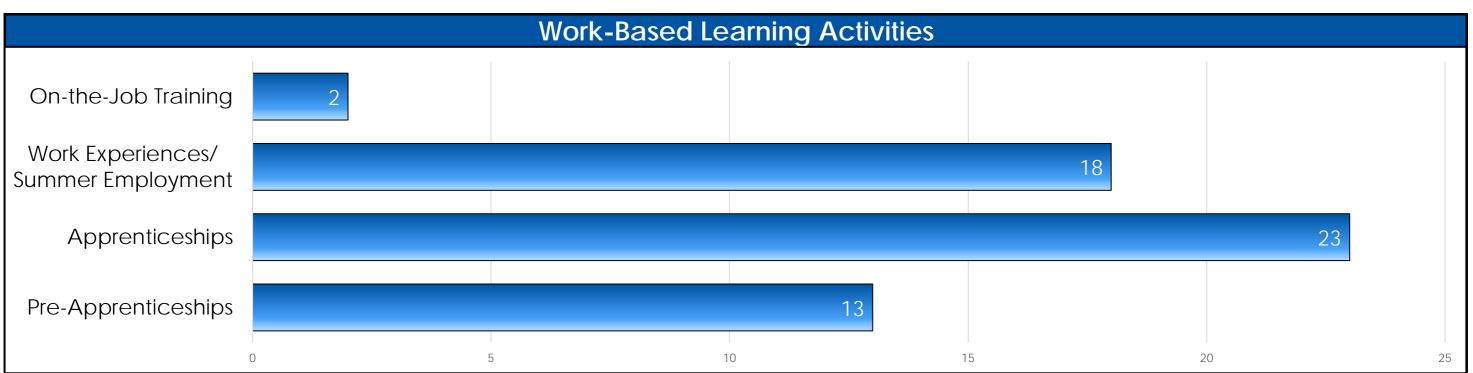






<sup>\*</sup>Inclusive of all locations (Altura, Centennial, CentrePoint, and Littleton).





Performance Measures						
Measure	Local Area Performance	Local Area Standard	Analysis			
Adult: Employment Rate 2nd Quarter After Exit	21.53%	75.08%	28.68%			
Adult: Median Earning 2nd Quarter After Exit	\$8,168.00	\$7,600.00	107.47%			
Dislocated Worker: Employment Rate 2nd Quarter After Exit	38.26%	74.50%	51.36%			
Dislocated Worker: Median Earning 2nd Quarter After Exit	\$12,391.00	\$10,000.00	123.91%			
Youth & Young Adult: Employment Rate 2nd Quarter After Exit	21.93%	67.50%	32.49%			
Youth & Young Adult: Median Earning 2nd Quarter After Exit	\$3,414.00	\$4,100.00	83.27%			
Wagner-Peyser: Employment Rate 2nd Quarter After Exit	65.39%	57.00%	114.72%			
Wagner-Peyser: Median Earning 2nd Quarter After Exit	\$6,791.00	\$5,600.00	121.27%			
Temporary Assistance for Needy Families (TANF): Caseload	775	192	403.65%			
TANF: Entered Employment (Cumulative Goal of 40%)*	8.18%	8.25%	99.15%			
Employment First (Arapahoe County): Caseload**	1,089	552	113.34%			
Employment First (Arapahoe County): Placements**	171	110	110.71%			
Employment First (Douglas County): Caseload**	338	230	146.96%			
Employment First (Douglas County): Placements**	81	46	176.09%			
Parents to Work: Caseload	116	40	290.00%			
Parents to Work: Placements	12	13	93.75%			

